## 4SP FOUR SPIRAL WIRE RUBBER HOSE



#### **Hydraulic applications**

#	Ø		Ó		)				Kg
	mm	inch	mm	bar	psi	bar	psi	mm	kg/m
4SP-6	10.0	3/8	21.0	450	6,500	1800	26,000	180.0	0.78
4SP-8	12.5	1/2	25.0	415	6,000	1660	24,000	230.0	0.93
4SP-10	16.0	5/8	28.0	350	5,000	1400	20,000	250.0	1.15
4SP-12	19.0	3/4	32.0	350	5,000	1400	20,000	300.0	1.58
4SP-16	25.0	1	40.0	280	4,000	1120	16,000	340.0	2.04

#### **APPLICATIONS**

High pressure hydraulics in high flow applications. Used with petroleum based hydraulic fluids and lubricating oils. Specific installations with high abrasion conditions, marine applications, underground and open pit mining.

- FEATURES

   Approved at 1,000,000 impulse cycles
   High abrasion resistance
- High ozone and weather resistance
- Flame resistance to a wide range of specification
- Upgraded temperature resistance
- Biological and mineral oils compatibility
  Applicable specs.: Exceed EN 856 4SP ISO 3862 4SP

### CONSTRUCTION

Core tube: Synthetic rubber. Pressure reinforcement: Four spiral steel wire.

Cover: Synthetic rubber, MSHA accepted.

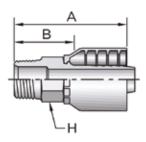
#### **TEMPERATURE RANGE**

-40°C to +100°C.

#### **FITTINGS**

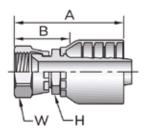
#### Male NPTF pipe - rigid

<b>O</b>	<u>~~~</u>	А	В	⟨ <b>H</b> ⟩	
inch		mm	mm	mm	
3/8	3/8 x 18	60.0	31.0	19.0	
1/2	1/2 x 14	72.0	36.0	24.0	
5/8	3/4 x 14	71.0	43.0	27.0	
3/4	3/4 x 14	79.0	39.0	27.0	
1	1 x 11 1/2	93.0	46.0	36.0	



#### Female JIC 37° - swivel

Ø	<u>~~~</u>	Α	В	$\langle H \rangle$	(H1)
inch		mm	mm	mm	mm
3/8	9/16 x 18	58.0	29.0	19.0	17.0
1/2	3/4 x 16	67.0	32.0	22.0	22.0
5/8	7/8 x 14	75.0	35.0	27.0	24.0
3/4	1 1/16 - 12	80.0	41.0	32.0	27.0
1	1 5/16 x 12	94.0	47.0	41.0	36.0



Please Note: Variety of fittings in mild steel or stainless steel available, other fittings available on request. We reserve the right to make technical changes without notice.

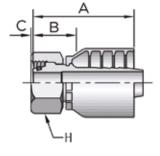




# FOUR SPIRAL WIRE RUBBER HOSE

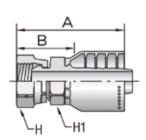
#### Female metric S - swivel - (24° cone with 0-ring)

inch	<u>~~~</u>	A	B	C	(H)
3/8	M20 x 1,5	52.0	29.0	1.0	24.0
1/2	M24 x 1,5	59.0	58.0	2.0	30.0
5/8	M30 x 2	64.0	32.0	1.0	36.0



#### Female BSP parallel pipe - swivel - (60° cone)

Ø	~~~	Α	В	$\langle H \rangle$	⟨H1⟩
inch		mm	mm	mm	mm
3/8	3/8 x 19	59.0	37.0	17.0	22.0
1/2	1/2 x 14	68.0	28.0	22.0	27.0



Please Note: Variety of fittings in mild steel or stainless steel available, other fittings available on request. We reserve the right to make technical changes without notice.

